





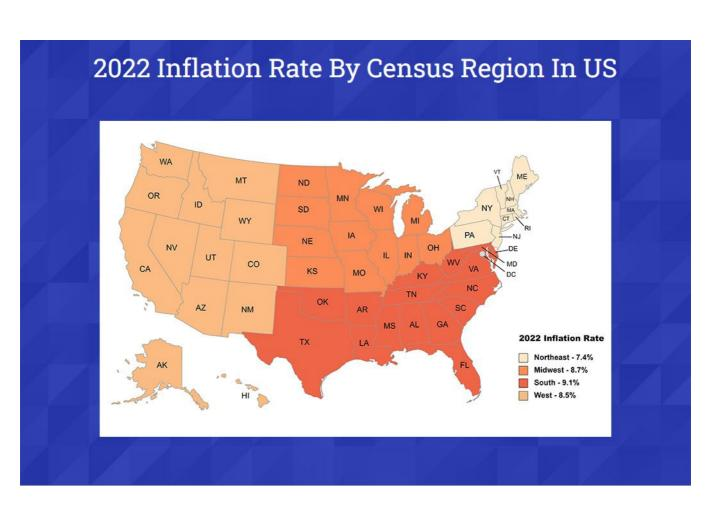
### 37 Inflation Statistics You Must Know For 2023

DealAid curates inflation and consumer price index statistics from government data, economic organizations and other sources. You will find key statistics for inflation and CPI below. Please refer to the footnotes for original data sources.

## **US** Inflation

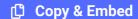
- US inflation rate is 7.7% over the past 12 months which is the highest in the last 40 years. [1]
- June had the highest inflation in 2022 with a rate of 9.1%. [2]
- Real average hourly wages of Americans decreased by 2.8% in 2022. [3]

- 83% Of Americans worry about inflation in 2022. [4]
- 17% Of Americans indicate that inflation is the number one problem in US in 2022. [5]
- 40% of American households earning \$90,000+ say that that they are facing financial hardships due to inflation. [6]
- Average gas price per gallon increased by 169% from April 2020 (\$1.88) to June 2022 (\$5.06). [7]
- The average inflation rate in US from 1914 to 2022 is 3.29%. [8]
- The highest inflation on record in US was 23.7% in June, 1920. [8]
- The lowest inflation on record in US was -15.8% in June, 1921. [8]
- Adjusted for inflation, \$1 in 1957 is equal to ~\$10 in 2022. [9]
- During COVID-19 pandemic, in 2020 and 2021, inflation rate in US was 1.23% and 4.71% respectively. [10]
- South region has the highest inflation among census regions in 2022 with a rate of 9.1%. [11]
- Northeast region has the lowest inflation among census regions in 2022 with a rate of 7.4%. [11]



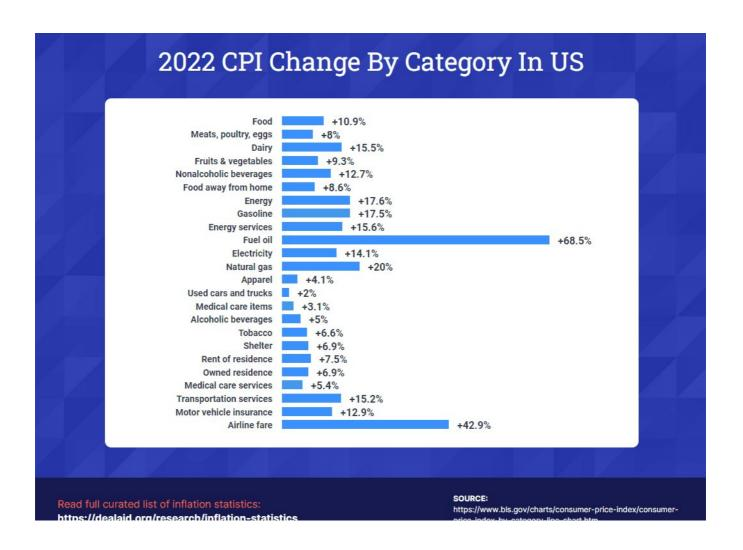
#### SOURCE:

https://www.bls.gov/charts/consumer-price-index/consumer-price-index-by-category-line-chart.htm



<a href="https://dealaid.org/research/inflation-statistics/"><img src="h

- Mountain division states (Arizona, Colorado, Idaho, New Mexico, Montana, Utah, Nevada, Wyoming) have the highest inflation rate of 9.9% in 2022 among states. [11]
- Middle Atlantic division states (New Jersey, New York, Pennsylvania) have the lowest inflation rate of 7.3% in 2022 among states. [11]
- Atlanta Sandy Springs Roswell (GA) metropolitan area has the highest inflation rate of 10.4% in 2022 among metropolitan areas in US. [11]
- San Francisco Oakland Hayward (CA) metropolitan area has the lowest inflation rate of 5.2% in 2022 among metropolitan areas in US. [11]
- Food prices increased by 10.9% in 2022. [10]
- Food away from home prices increased by 8.6% in 2022. [10]



Copy & Embed

<a href="https://dealaid.org/research/inflation-statistics/"><img src="h

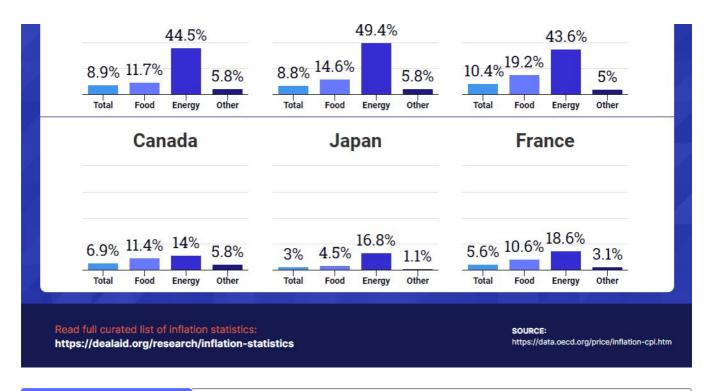
- Energy prices increased by 17.6% in 2022. [10]
- Shelter prices increased by 6.9% in 2022. [10]
- Apparel prices increased by 4.1% in 2022. [10]

#### **Global Inflation**

- Global inflation is expected to rise to 8.8% in 2022. [12]
- Global inflation in 2021 was 4.7%. [12]
- Zimbabwe has the highest inflation rate of 284.9% in 2022 among all countries.
  [13]
- China has the lowest inflation rate of 2.2% in 2022 among all countries. [13]
- IMF increased its global inflation projections by 3.3% after start of Russia's war in Ukraine. [14]
- The average inflation rate among countries with advanced economies is 7.2% in 2022. [15]
- The average inflation rate among countries with developing economies is 9.9% in 2022. [15]
- Germany has the highest inflation rate of 10.4% among G7 countries in 2022. [15]
- Japan has the lowest inflation rate of 3% among G7 countries in 2022. [15]

# Inflation By Category Among G7 Countries In 2022 (US Excluded)

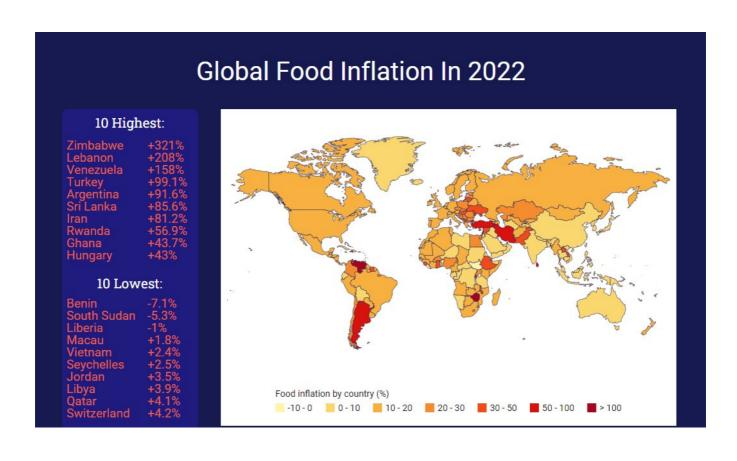
Italy Great Britain Germany



Copy & Embed

<a href="https://dealaid.org/research/inflation-statistics/"><img src="h

- Energy inflation exceeds 40% in Italy, Germany & Great Britain in 2022 [15]
- Turkey and Argentina have the highest food inflation rate of 99.1% and 91.6% in 2022 among all G20 countries. [16]
- Switzerland and Saudi Arabia have the lowest food inflation rate of 4.2% and 4.4% respectively in 2022 among all G20 countries. [16]



Copy & Embed

<a href="https://dealaid.org/research/inflation-statistics/"><img src="h

- Zimbabwe has the highest food inflation rate of 321% in 2022 among all countries.
  [16]
- Benin has the lowest food inflation rate of -7.1% in 2022 among all countries. [16]

#### **Citations**

- 1. https://www.bls.gov/cpi/
- 2. https://www.bls.gov/charts/consumer-price-index/consumer-price-index-by-category-line-chart.htm
- 3. https://www.bls.gov/news.release/realer.nr0.htm
- 4. https://www.apa.org/news/press/releases/stress/2022/concerned-future-inflation
- 5. https://news.gallup.com/poll/391220/inflation-dominates-americans-economic-concerns-march.aspx
- 6. https://www.weforum.org/agenda/2022/09/inflation-causing-hardship-us-households-money-income
- 7. https://www.bls.gov/charts/consumer-price-index/consumer-price-index-average-price-data.htm
- 8. https://www.macrotrends.net/countries/USA/united-states/inflation-rate-cpi
- 9. https://www.whitehouse.gov/cea/written-materials/2021/07/06/historical-parallels-to-todays-inflationary-episode/
- 10. https://www.bls.gov/news.release/pdf/cpi.pdf
- 11. https://www.bls.gov/charts/consumer-price-index/consumer-price-index-by-region.htm
- 12. https://www.imf.org/en/Publications/WEO/Issues/2022/10/11/world-economic-outlook-october-2022
- 13. https://www.imf.org/external/datamapper/PCPIPCH@WEO/OEMDC/ADVEC/WEOWORLD
- 14. https://www.statista.com/chart/27480/projected-annual-inflation-by-country/
- 15. https://data.oecd.org/price/inflation-cpi.htm#indicator-chart
- 16. https://tradingeconomics.com/country-list/food-inflation



**Post Comment** 





Leave a Reply	
Your email address will not be published. Required fields are marked *	
Comment	
	,
Name	*
	*
Website	

